

membership representing numerous business and industry sectors in more than 100 countries and regions around the world.

Our members occupy a broad spectrum of the accounting and finance profession, from public practitioners working with clients, accountants working in small business, members working in not-for-profit organisations and large corporate entities.

This strength and diversity allows CPA Australia, through its members, to make a positive contribution to business, organisations, the accounting profession and the broader community. The retention of our existing members and attraction of new members reflects member and community trust in CPA Australia and those who hold the CPA designation.

168,736 members in more than 100 countries

| Oceania     | 121,370  |
|-------------|----------|
| Australia   | 118,001  |
| New Zealand | 2586     |
| Other       | 783      |
| +1245       | <b>A</b> |

| Australia                       | 118,001  |
|---------------------------------|----------|
| New South Wales                 | 42,762   |
| Victoria                        | 37,603   |
| Queensland                      | 16,399   |
| Western Australia               | 10,181   |
| South Australia                 | 5421     |
| Australian Capital<br>Territory | 3359     |
| Tasmania                        | 1616     |
| Northern Territory              | 660      |
| +1031                           | <b>A</b> |
|                                 |          |

| Europe | 1652 |
|--------|------|
| UK     | 1222 |
| Other  | 430  |
| -23    | ▼    |

| South East Asia | 21,058   |
|-----------------|----------|
| Malaysia        | 10,484   |
| Singapore       | 8603     |
| Vietnam         | 1170     |
| Indonesia       | 453      |
| Other           | 348      |
| +226            | <b>A</b> |
|                 |          |

| Southern Asia | 1532     |
|---------------|----------|
| India         | 970      |
| Other         | 562      |
| +165          | <b>A</b> |

| Americas | 1243     |
|----------|----------|
| US       | 712      |
| Canada   | 469      |
| Other    | 62       |
| +12      | <b>A</b> |

| Africa | 166      |
|--------|----------|
| +12    | <b>A</b> |
|        |          |

| Western Asia | 550      |
|--------------|----------|
| UAE          | 338      |
| Other        | 212      |
| +2           | <b>A</b> |
|              |          |

| Eastern Asia   | 21,165   |
|----------------|----------|
| Hong Kong SAR  | 13,550   |
| Mainland China | 6434     |
| Other          | 1181     |
| +891           | <b>A</b> |

## Member demographics

ASA CPA FC

Figure 1: Member designation\*

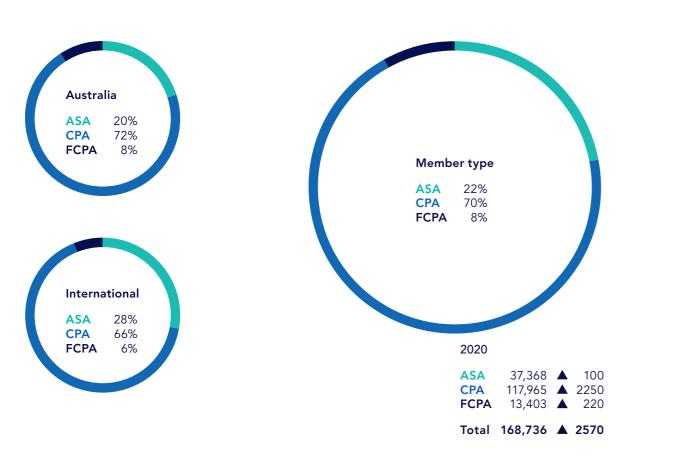


Figure 2: Membership growth

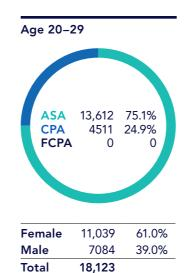


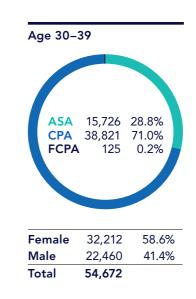
Note: Our total membership includes 56 records that do not have an accurate birth date and 39 records of gender other or unspecified.

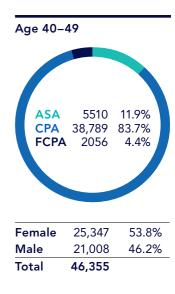
Figure 3: Membership by age group\*

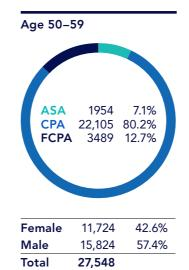
## Age 20-29 11% 30-39 32% 40-49 27% 50-59 16% 60-69 8% +70 5%

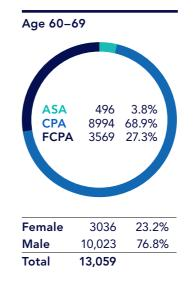
## Female 49.8% Male 50.2%

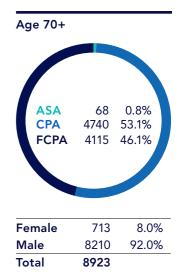












<sup>\*</sup> Figures are rounded and may not equal 100 per cent.

<sup>\*</sup> Figures are rounded and may not equal 100 per cent.